University of Calgary Fall 2025 Application Guide International Students

Table of Contents

| Step 1). How to Apply |
|---|
| Step 2). Create eID |
| Step 3). Sign-in to Application and Personal Information |
| Step 4). Select Desired Term10 |
| Step 5). Enter High School and Post-Secondary Education History |
| Step 6). First Choice |
| Step 7). Second Choice |
| Step 8). Additional Information |
| Step 9). Review Application |
| Step 10). Application Declaration and Payment |

Step 1). Visit the <u>How to Apply page</u> on the UCalgary website.

The first step is to create a <u>UCalgary eID</u>.

International student

Applications are open Aug. 15 to March 1.

Step 1 - Start your application

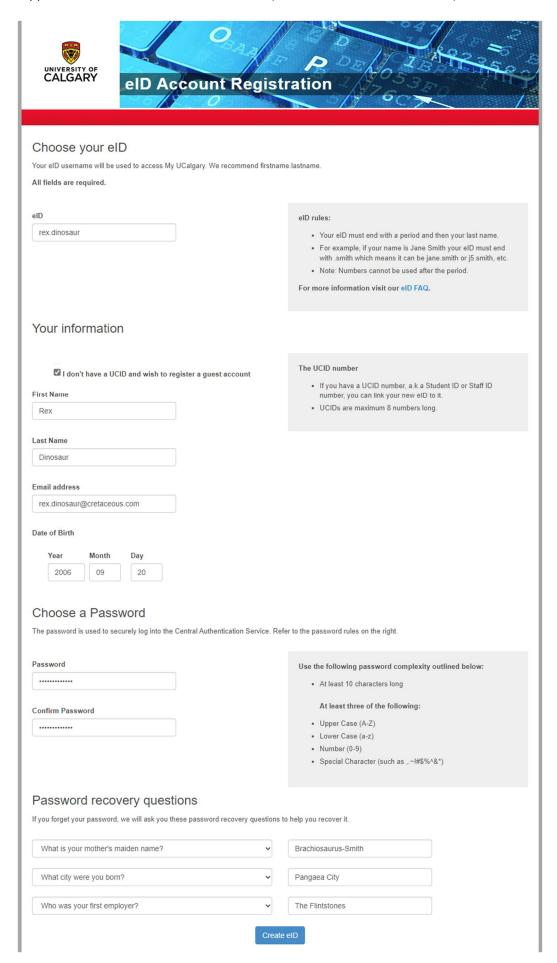
.

To start your application, you'll be asked to enter or create a UCalgary elD. You will use your elD to login to your application and then to access your Student Centre once you've applied.

Create a UCalgary eID

| Step 2 - Complete your application | ~ |
|--|---|
| Step 3 - Submit your application and pay the application fee | ~ |
| Step 4 - Submit your required documents | ~ |

Step 2). Create eID - If you have never applied to the University of Calgary before, you will need to create an eID. Students who have applied or attended previously should use their existing eID to apply. If you cannot remember your eID, please contact IT support at 403-210-9300 or 888-342-3802 (toll free within North America).



Remember to take note of your eID and password. They will be essential for accessing your Student Centre once you have submitted your application.

Step 3). Sign in using your eID and password. Select "Create a New Application" to get started.



Create a New Application

START APPLICATION RETURN TO APPLYALBERTA LOGOUT

Admission Forms

To start a new Undergraduate Application, please click on the 'Create a New Application' button below.

To edit an incomplete Undergraduate Application, please click on 'Edit'.

To change the term for an incomplete Undergraduate Application, please click on 'Edit'.

To edit or view a submitted Undergraduate Application, please click on 'Edit/View'.



Spring Application Dates (Bachelor of Science in Energy Engineering only)

August 15: Application opens for international students

October 1: Application opens for Canadian citizens and permanent residents

February 1: Last day to apply

Summer Application Dates (Bachelor of Education - Community Based only)

Application opens for international students August 15:

October 1: Application opens for Canadian citizens and permanent residents

March 1: Last day to apply

Fall Application Dates (All other programs)

Application opens for international students August 15:

October 1: Application opens for Canadian citizens and permanent residents

March 1: Last day to apply START APPLICATION

RETURN TO APPLYALBERTA

LOGOUT

Admission Forms

Please complete the information below and click on the 'Create' button to start a new Undergraduate Application.

Create a New Admission

Have you ever attended post-secondary in Alberta or high school in Alberta, British Columbia, Saskatchewan, or Yukon?

Cancel

Create

Spring Application Dates (Bachelor of Science in Energy Engineering only)

August 15: Application opens for international students

October 1: Application opens for Canadian citizens and permanent residents

February 1: Last day to apply

Summer Application Dates (Bachelor of Education - Community Based only)

August 15: Application opens for international students

October 1: Application opens for Canadian citizens and permanent residents

March 1: Last day to apply

Fall Application Dates (All other programs)

August 15: Application opens for international students

October 1: Application opens for Canadian citizens and permanent residents

March 1: Last day to apply

Read the application disclaimer

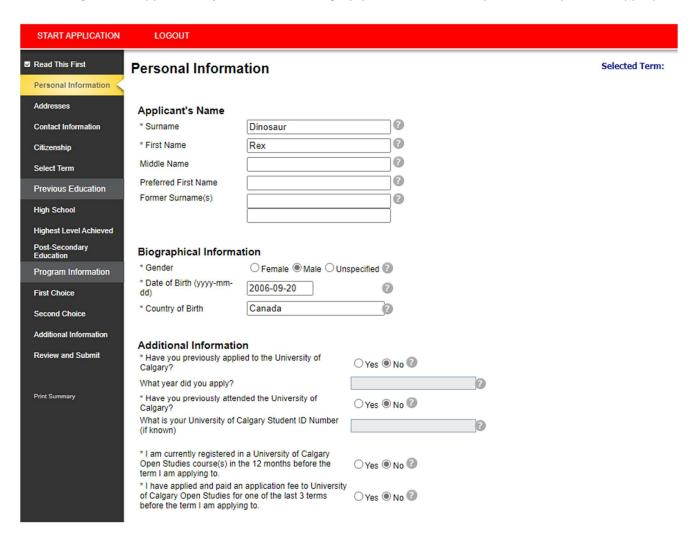
START APPLICATION LOGOUT Selected Term: Read This First Personal Information Students who enter a service request with IT from one of the US embargoed countries will receive a message that appears to restrict access to support. This is not a University of Calgary restriction but a result of the service provider being located in the USA. To by-pass the service Addresses provider and obtain technical support, please email the details of your issue to it@ucalgary.ca. Contact Information It is important that you read through this page before going through the other sections of the application. Please click the checkbox below to confirm that you have read this page. Citizenship Select Term Who should complete this application? Previous Education You should complete this application if High School you have never attended the University of Calgary; or you have attended another post-secondary institution since leaving the University of Calgary; or Highest Level Achieved you have not attended the University of Calgary in an undergraduate degree program for 12 months or more; or you are completing/have completed a degree program at the University of Calgary and are applying to another degree program; or Post-Secondary Education . you have previously been required to withdraw or were suspended from the University of Calgary; or your most recent attendance at the University of Calgary was as an Open Studies, Exchange, Visiting or Graduate Student.
 you are a current University of Calgary student enrolled in an undergraduate degree program and wish to be considered for the BSW Program Information program offered by the Faculty of Social Work. First Choice Other University of Calgary students currently enrolled in an undergraduate degree program who wish to be considered for another program for the Fall term (except those wishing to transfer to the BSW program offered by the Faculty of Social Work) should submit a "Change of Program" request through their on-line Student Centre. Students wishing changes for the Winter term are advised to see their faculties. Second Choice Additional Information How does the application work? Review and Submit The application permits you to complete it in stages. If you did not get to the "Review and Submit" tab of the University of Calgary portion of the application and click the "Submit" button, you will need to return to the ApplyAlberta website (if you have previously attended postsecondary in Alberta or high school in Alberta, British Columbia, Saskatchewan or Yukon) at https://www.applyalberta.ca/ to access your secondary in Audient or right school in Alberta, British Countries, Saskatchewari or Yukon) at ritips. Anway, application, if you have never attended post-secondary in Alberta or high school in Alberta, British Columbia, Saskatchewari or Yukon, you will need to log back into your application on the University of Calgary website to complete it. Once the application has been submitted, you must access your application through your myUofC portal where you will be able to update your previous education and change your program choices until the deadline of February 1st for Spring applications and March 1st for Summer and Fall applications. The application is interactive and will display valuable information in the form of pop-up windows that will assist you in applying to the University of Calgary. Please ensure that you turn off any window pop-up blockers you have installed on your PC. How much is the application fee? A non-refundable application fee of \$125.00 (CAD) will be charged for applicants who have attended institutions in Canada only. A nonrefundable application fee of \$145.00 (CAD) will be charged for applicants who have attended institutions outside of Canada. You may pay your application fee by Visa, Mastercard or American Express at the end of this application or submit payment through an alternate payment ethod. For Spring applications, the deadline for payment is February 1st. For Summer and Fall applications, the deadline for payment is How do I navigate through the application? The navigation bar on the left enables you to jump to a specific section of the application without saving any data.
To save your data, press the button "Save & Continue" button located below.
You can come back and finish your saved application at a later date. What is needed to apply? Explore programs offered at the University of Calgary, including admission requirements.
 Select a first and second choice. If you receive an offer to your first choice, this is the only offer you will receive. We recommend you rank your program choices with your most desired program as your first choice.
 Submit your application and pay the application fee. 4. All students (except students with education only in Alberta) will need to upload their transcripts through their Student Centre (my.ucalgary.ca). For fall applications, you can change your program choices until March 1.
 Review your status by logging into your Student Centre (my.ucalgary.ca) to find the most up to date details on your application status, required documents and deadlines specific to your application. For more details on how to apply, see our website Is there a deadline for this application? Spring term: February 1
Applications for the Spring term are accepted only for the Energy Engineering program. Applications for the Summer term are accepted only for 4-year and limited 2-year after degree Community-Based BEd programs. Fall term: March 1 The University of Calgary accepts applications to all other undergraduate degree programs for the Fall term only. Notice of Collection, Use, and Disclosure of Student Personal Information The University of Calgary ("UCalgary") respects your privacy and is committed to ensuring the privacy of all students, staff, and community members. UCalgary's collection, use, and disclosure of your personal information is authorized by Alberta's Post Secondary Learning Act ("PSLA") and Alberta's Freedom of Information and Protection of Privacy Act ("FOIP"). It will be collected, used and disclosed as permitted under FOIP, and where necessary for a UCalgary operating program or activity as outlined in the UCalgary Notice of Collection, Use, and Please note that the following personal information is defined as forming part of a student's public record and may be disclosed without consent under the UCalgary Privacy Policy: your name, dates of registration and convocation, faculty/department or program of registration, degree/diploma awarded, and attendance at or participation in a public event or activity related to UCalgary (e.g. graduation, sporting, or cultural events). All other personal information is considered confidential and will be used and disclosed only in accordance with FOIP and UCalgary's Privacy Policy. If you have questions regarding this notice or the collection, use, or disclosure of your personal information, please contact the Associate Registrar, Information, Admissions, and Recruitment, by calling (403) 210-7625, or the UCalgary FOIP office at: FOIP Office, UCalgary Legal Services Administration Building, ADM 111 2500 UCalgary Drive NW, Calgary, AB, T2N 1N4

I have read this page

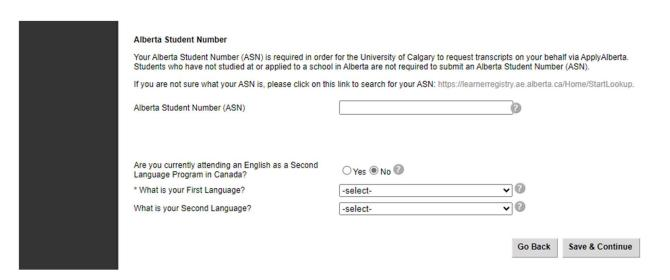
Save & Continue

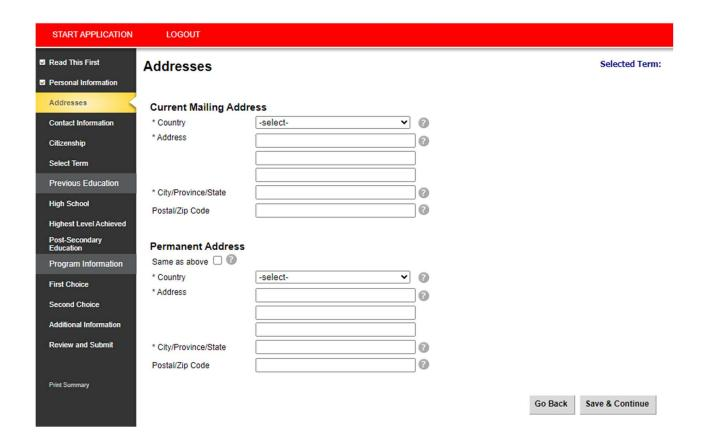
Personal Information - Enter your name as shown on your passport or identification card. If you go by a different name, you can enter it below, under Preferred First Name.

If you are attending or have applied to **Open Studies** at UCalgary, please answer the Open Studies questions appropriately.

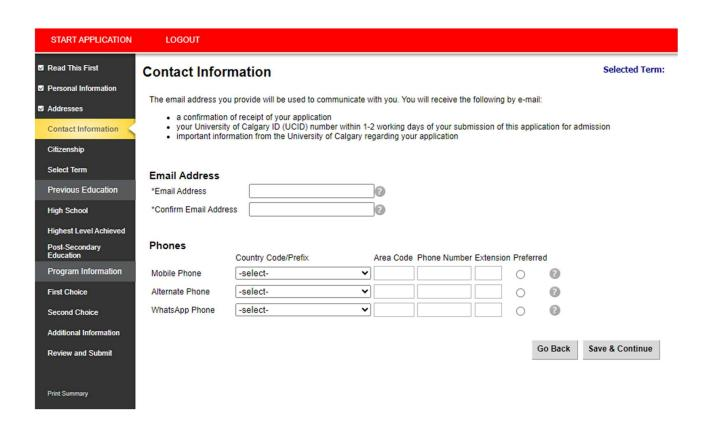


Alberta Student Number - if you have not studied at or applied to a school in Alberta, the Alberta Student Number (ASN) field is not required.

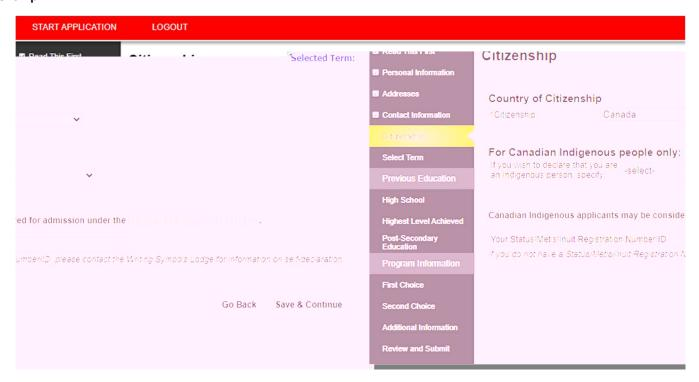




Contact Information



Citizenship



Non-Canadian citizens - Select your Country of Citizenship, with your expected Immigration Status in Canada from the list. Most non-Canadian citizens will select "study permit", with the intent of applying for a study visa once they have received an offer from the University of Calgary.

Please use the following definitions when selecting your Immigration Status:

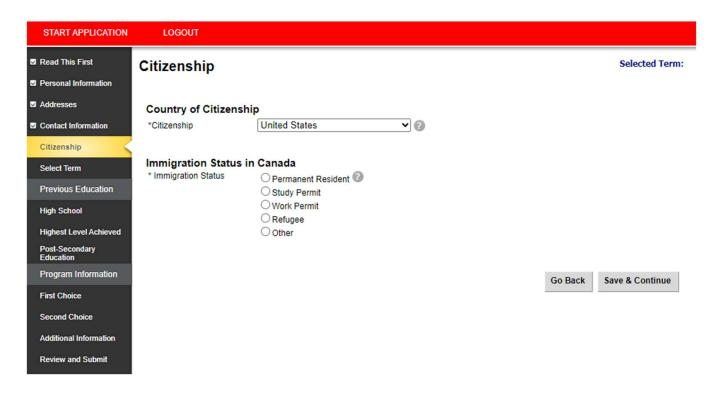
Permanent Resident – You are a permanent resident of Canada.

Study permit – You have or will require a study permit to attend the university.

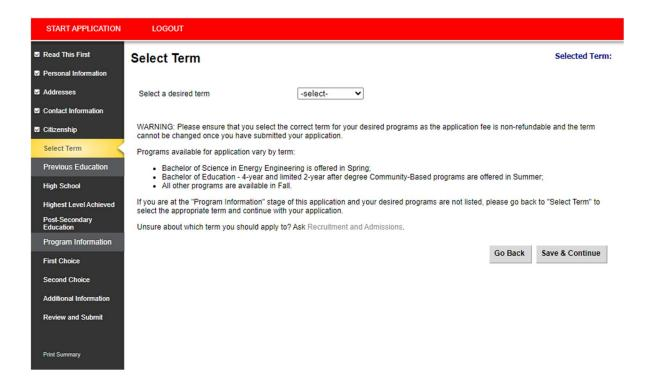
Refugee – You have received refugee status in Canada.

Work Permit – You have or will have a valid work permit for Canada.

Other – My status in Canada is not listed.

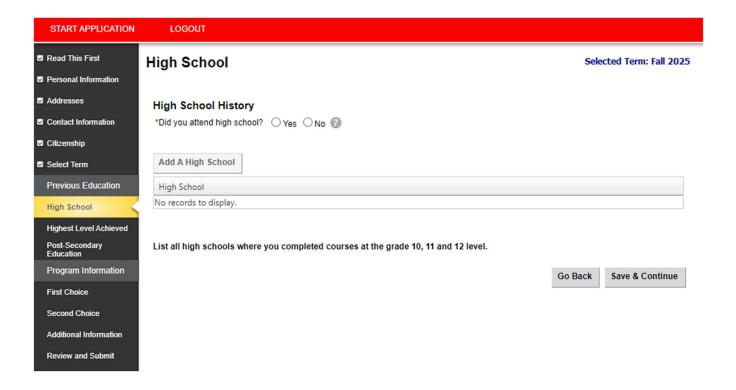


Step 4). Select the term for your desired program - Please ensure that you are applying to the correct term as the term cannot be changed once you submit your application and application fees will not be refunded if you apply incorrectly.

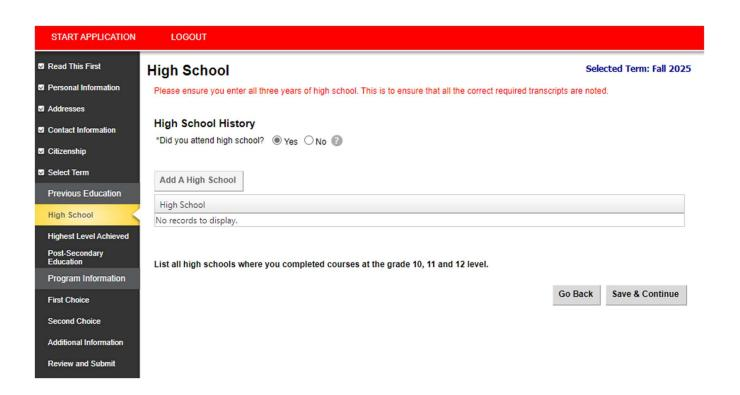


Step 5). Enter all high school and post-secondary education history.

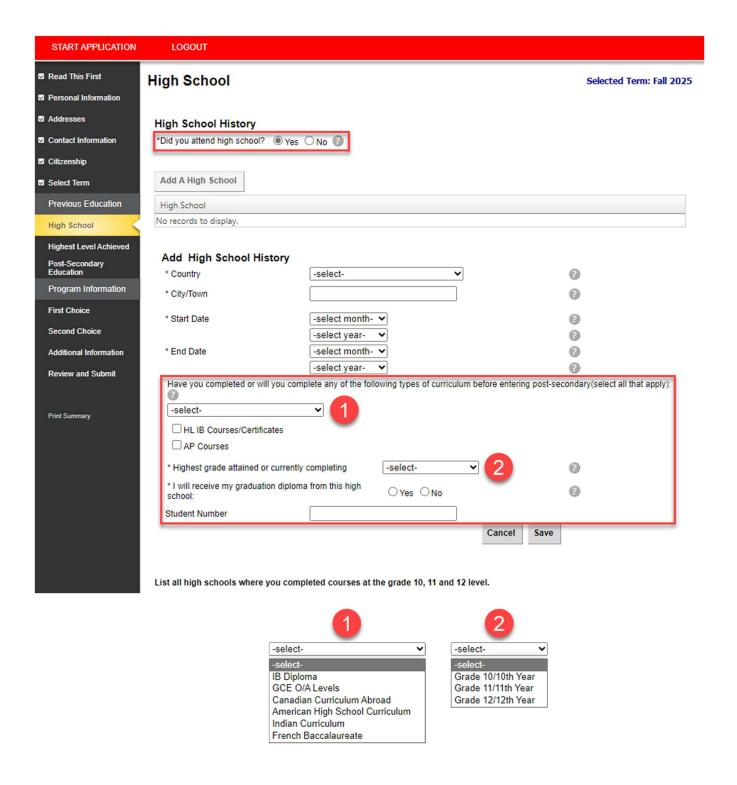
High School



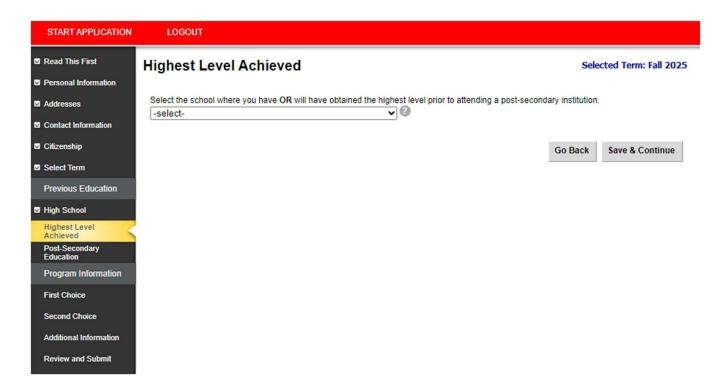
Grade 10, 11 and 12 – Please ensure you list the final three years of your high school education. If you have attended multiple schools, enter each school separately.



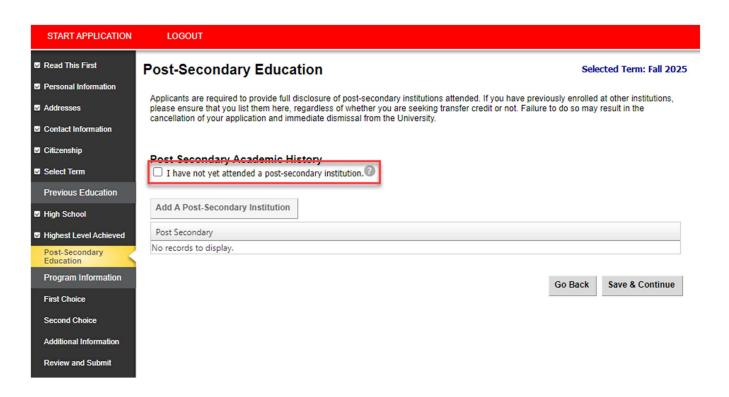
Enter correct curriculum(s) – Please make sure you enter the correct curriculum and highest grade attained/or currently completing for *each* school. For students studying *in* Canada, please skip unless you completed or are completing the IB diploma.



Highest Level achieved in high school – For your application, highest level achieved means completed or currently taking.

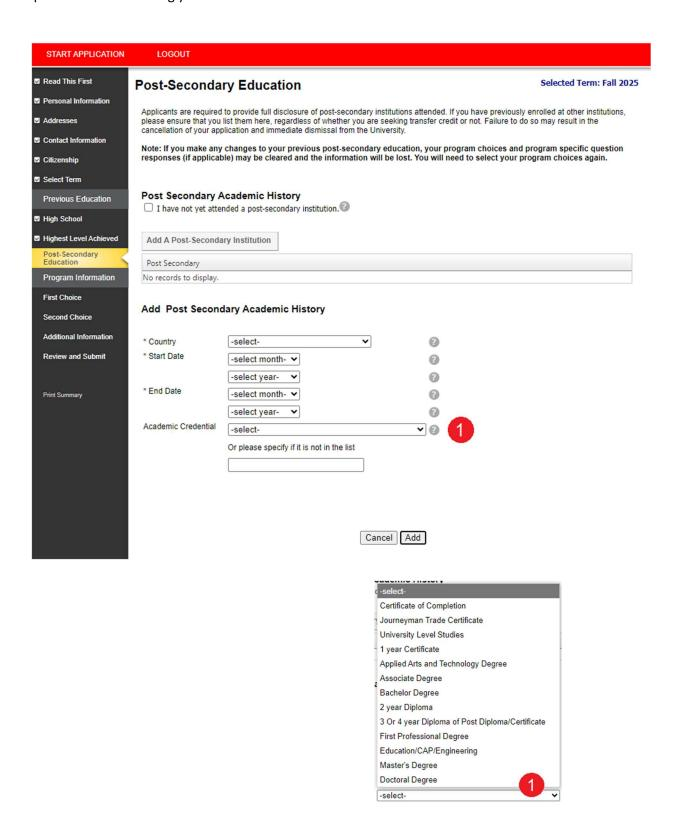


Post-Secondary education – Students coming directly from high school can complete this screen by selecting "I have not yet attended a post-secondary institution" and selecting "Save & Continue" (please move to **Step 7**). Transfer students, Dualcredit students, and students completing high school upgrading at post-secondary institutions are required to enter all details of their post-secondary education.

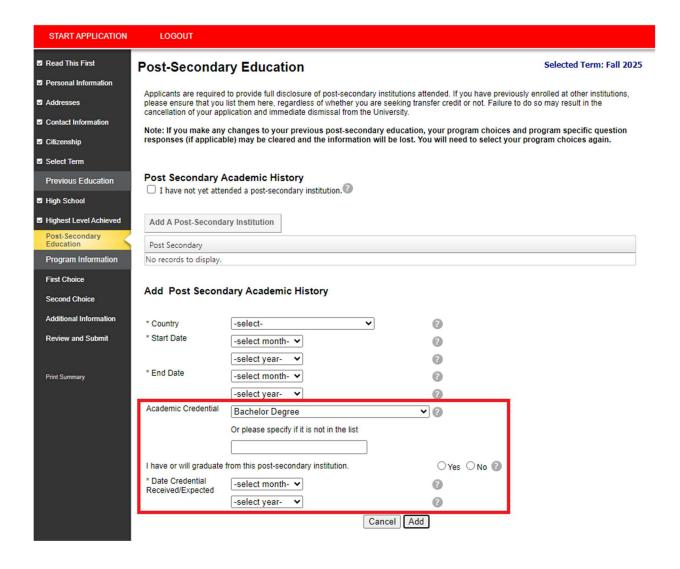


Post-Secondary academic history – Please provide a full and accurate academic history. Failure to do so may have negative implications on your academic file, as noted in the Academic Calendar.

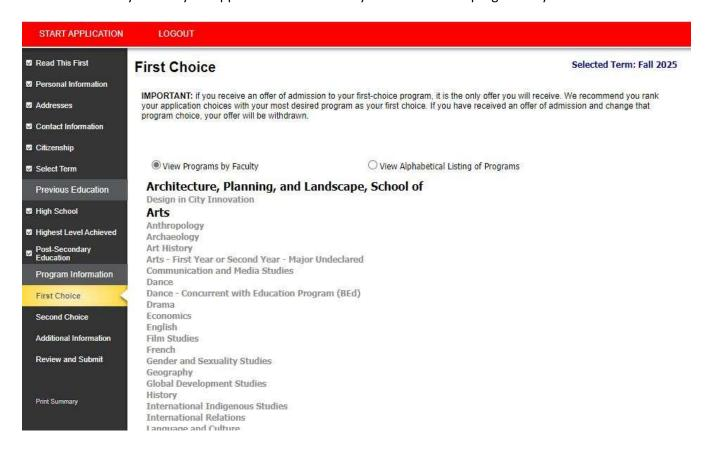
For students who have attended institutions as a visiting or exchange student, these institutions are also required. Be as accurate as possible when selecting your academic credential.



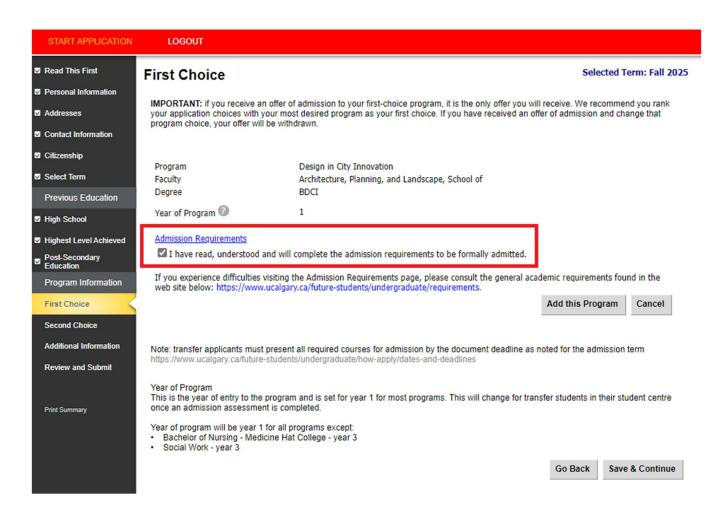
If an Academic Credential is selected, the graduation date will become available – only select a credential if you have completed or are in the final year of your program (your program will be completed by the time you start at UCalgary).



Step 6). First Choice – If you receive an offer of admission to your first-choice program, this is the only offer of admission you'll receive. We recommend you rank your application choices with your most desired program as your first choice.



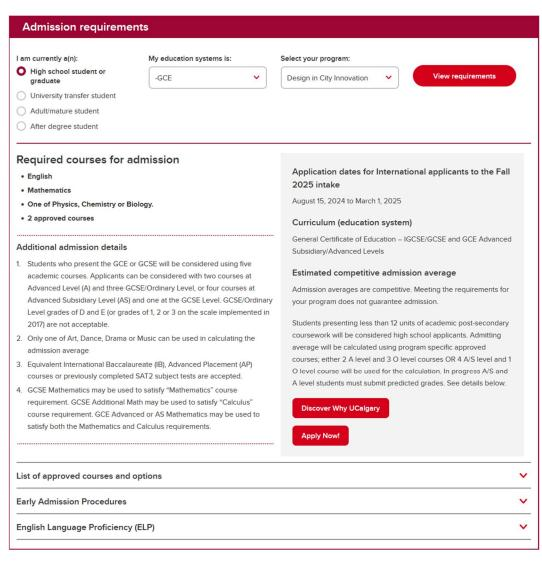
Before moving ahead, please make sure to click the Admission Requirements link (see next page).



Admission Requirements

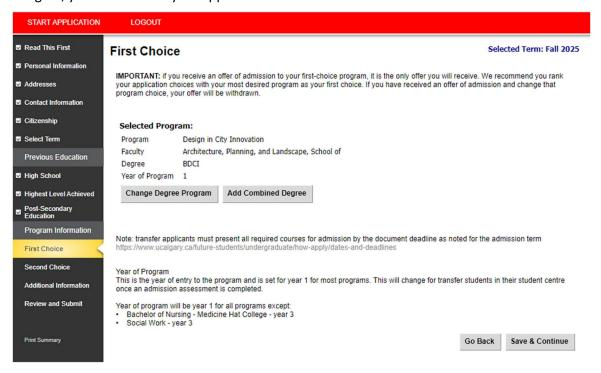
Make sure to review your admission requirements before submitting. You can select different education systems depending on your school and review the admission requirements for every undergraduate program the University of Calgary offers.

The drop down tabs beneath offer further information about the admission process.

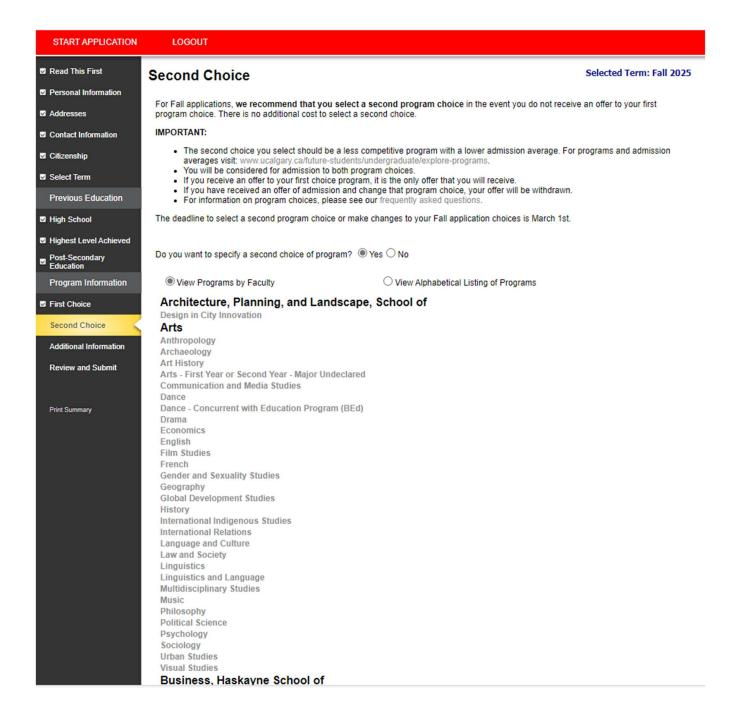


After viewing the admission requirements, finalize your selection by marking the check box, clicking "Add This Program," and then selecting "Save and Continue" at the bottom of the page.

UCalgary offers many <u>combined degrees</u> which allow students to complete two degrees in five years. If you wish to apply for a combined degree, you can add it to your application here.



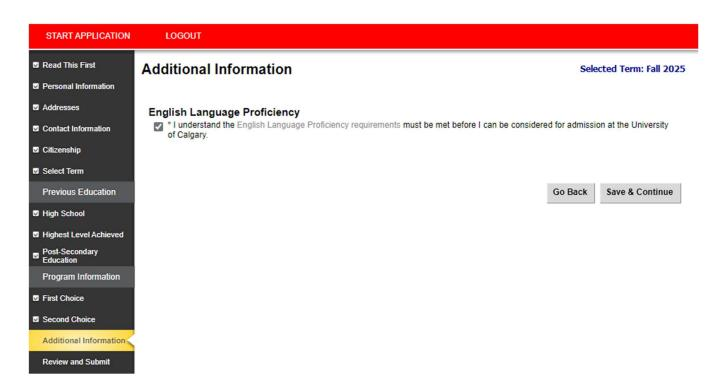
Step 7). Second Choice - Select another UCalgary program that you are interested in. We recommend choosing a program with a lower admission average for your second choice. If you receive an offer of admission to your second-choice program, you will still be considered for your first-choice program provided there is still space available in the program at the time you meet the requirements.



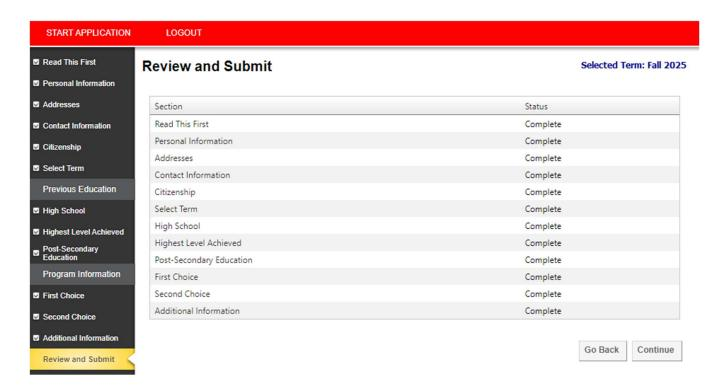
Step 8). Additional Information – ELP

<u>English Language Proficiency</u> (ELP) is required for admission to all programs. Until you have met the English Language Proficiency requirement, your application will not be evaluated.

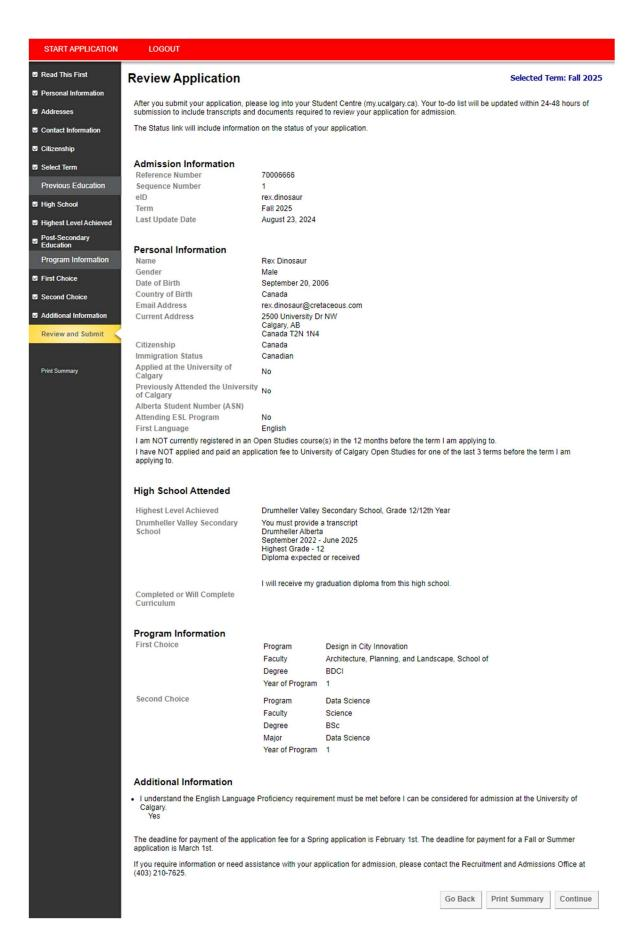
Students who have attended high school for three years or post-secondary for two years in an <u>approved English-speaking</u> <u>country</u> automatically meet the English Language Proficiency requirement.



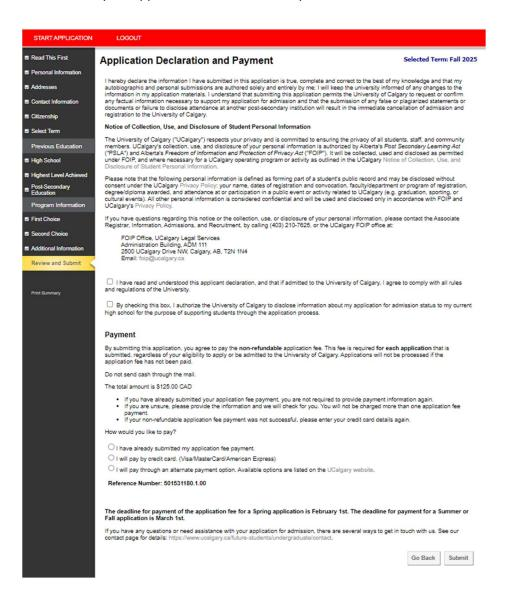
Review and Submit – Once all the sections have been completed, move on to the Review and Submit stage by selecting "Continue."



Step 9). Review Application - This is the last opportunity to ensure you have entered all your information and education history correctly. Please review your application overview and make edits if required. To edit a previous page, click 'Go back' at the bottom of the page or select any of the previous tabs in the left menu.



Step 10). Application Declaration and Payment – Please read the applicant declaration and select the appropriate payment option. The easiest method to pay the application fee is via credit card; you will be prompted to make the payment following this selection. You must click "Submit" for your application to be received by the Admissions office.



Finalize application page -

Please make sure to review the "What you should expect to happen next" information. You will receiveyour UCID/confirmation to the email address you provided at the beginning of the application. Once you have reviewed your next steps, it is safe to select "Exit."

Your application has now been submitted. Thank you for choosing the University of Calgary.

